

Higher School Certificate and School Certificate



lia Guide 2010

Media Guide 2010

Higher School Certificate and School Certificate $\ensuremath{\textcircled{O}}$ 2010 Copyright Board of Studies NSW for and on behalf of the Crown in right of the State of New South Wales.

This document contains Material prepared by the Board of Studies NSW for and on behalf of the State of New South Wales.

The Material is protected by Crown copyright.

All rights reserved. No part of the Material may be reproduced in Australia or in any other country by any process, electronic or otherwise, in any material form or transmitted to any other person or stored electronically in any form without the prior written permission of the Board of Studies NSW, except as permitted by the Copyright Act 1968. School students in NSW and teachers in schools in NSW may copy reasonable portions of the Material for the purposes of bona fide research or study.

When you access the Material you agree:

- to use the Material for information purposes only
- to reproduce a single copy for personal bona fide study use only and not to reproduce any major extract or the entire Material without the prior permission of the Board of Studies NSW
- to acknowledge that the Material is provided by the Board of Studies NSW
- not to make any charge for providing the Material or any part of the Material to another person or in any way make commercial use of the Material without the prior written consent of the Board of Studies NSW and payment of the appropriate copyright fee
- to include this copyright notice in any copy made
- not to modify the Material or any part of the Material without the express prior written permission of the Board of Studies NSW.

Published by Board of Studies NSW GPO Box 5300 Sydney NSW 2001 Australia

Tel: (02) 9367 8111

Fax: (02) 9367 8484

Internet: www.boardofstudies.nsw.edu.au

October 2010

2010658

Front cover artwork: Ignorance is Strength, Rebeca Nirasha Senatilaka, Artexpress 2010.

Contents

1	Important dates	4
2	2010 HSC facts at a glance	4
3	Enrolment trends	6
4	2010 HSC enrolment statistics by course and gender	10
5	2010 HSC and SC enrolment by region	15
6	HSC support services for students	17
7	How your HSC works	19
8	Release of HSC results to students	20
9	HSC examination inquiry centre	21
10	Careers Advisory Service	21
11	HSC showcases	21
12	Maps of Board of Studies regions	23
13	Media inquiries	24
14	Don't miss out	25

1 Important dates

11 October	HSC Advice Line opens at 4 pm on 13 11 12
14 October	Higher School Certificate written examinations begin
4 November	HSC Advice Line closes at 10 pm
8–12 November	School Certificate tests
10 November	Higher School Certificate written examinations finish
10 November	Students' Assessment Rank Order notice available through Students
	Online from 4pm
9 December	School Certificate award documents arrive in schools
14 December	First-in-course awards ceremony
15 December	HSC results available to students by internet/SMS message/telephone
	HSC Merit list published on Board website after midday
	HSC Examination Inquiry Centre opens on 13 11 12
16 December	Universities Admissions Centre releases ATAR rankings online for
	students (for information, see www.uac.edu.au)
17 December	HSC Student Results Summary delivered by mail
	Students receive written advice of ATAR rankings
11 January	Formal HSC student credentials delivered by mail

2 2010 HSC facts at a glance

The big picture

Some interesting figures...

- This year there are 71 310 HSC students, the largest group ever to sit HSC exams in NSW.
- Most students will sit six exam papers each in about 750 exam centres including schools in Hong Kong, Indonesia, Malaysia, Papua New Guinea and Singapore.
- This year students have studied a total of 111 different courses and will sit written examinations in 109 courses (English Extension 2 and Music Extension do not have written examinations).
- Students will read from 13 million printed pages of questions and submit answers in 2 million writing booklets. All exams are printed on Forest Stewardship Council (FSC) certified paper. The FSC promotes better environmental and economic management of the world's forests.
- A team of more than 30 people took nearly six weeks to pack all written examination papers for the exam centres, creating more than 50 000 parcels for distribution.
- The Board employs more than 5000 exam supervisors and more than 7000 markers.

• Since the 1990s, students have been able to choose to complete the HSC in as little as one year or as many as five years under the Pathways option. Of the students who are eligible for the HSC in 2010, there are 3406 who have completed the requirements for an HSC over more than two years.

... and some interesting facts

• To obtain the HSC students must complete courses that total at least 22 units over Years 11 and 12 – at least 12 units in Year 11 and at least 10 units in Year 12.

On-screen Marking

- As part of the Board's ongoing plan to increase the use of computers and technology in exams, approximately 25 percent of this year's HSC and School Certificate responses will be marked 'on-screen'. Students' scanned exam answers will be distributed to markers via a secure internet site. The process is as simple as reading a newspaper online and requires straightforward computer skills.
- 'On-screen' marking is a separate initiative to the Board's longstanding use of computers to scan and mark multiple-choice and some short-answer questions.
- Approximately six million sheets of paper will be scanned as part the 2010 HSC marking operation.
- Marking takes place at venues across NSW, including Sydney, Bathurst, Coffs Harbour, Gosford, Newcastle, Tamworth, Wagga Wagga and Wollongong. On-screen marking will increase marking opportunities for teachers in rural NSW in the future.
- Several million individual marks are processed to produce students' examination marks in each course. The HSC mark is the average of the examination mark and the school assessment mark.
- Each student's performance is measured against consistent academic standards to create a fair and easily understood result.
- To help students better understand the HSC the Board of Studies has put together a new webbased explanation of How Your HSC Works. This nine-step description walks students through from Step 1, being eligible to start the HSC, to the final Step 9, where results are delivered before Christmas the following year. More information about this resource can be found on page 19.
- Studentsonline.bos.nsw.edu.au includes a new Tips and Tools section that features useful information and advice for students who are preparing to sit for the HSC exams. Students can access a range of study materials available from the Board including past exam papers, study tips, what to expect in the exam and the rules and procedures for exam day.

	Girls	Total	Boys	Total	Family name	Total
1	Jessica	540	Matthew	436	Smith	510
2	Sarah	310	Daniel	423	Nguyen	459
3	Stephanie	269	James	385	Lee	359
4	Emily	257	Michael	372	Brown	248
5	Rebecca	246	Joshua	319	Tran	242
6	Samantha	224	Andrew	318	Williams	239
7	Emma	205	Christopher	288	Jones	238
8	Laura	186	Nicholas	266	Wilson	229
9	Lauren	176	Benjamin	242	Taylor	215
10	Alexandra	169	Alexander	238	Li	206

• The 10 most popular HSC student names in 2010

- This year there are almost 700 families across the state with more than one member studying for their HSC at the same time including:
 - 1 set of quintuplets
 - 12 sets of triplets
 - 673 sets of twins.

3 Enrolment trends

The candidature for the 2010 HSC is the highest on record with 71 310 students enrolled in one or more courses.

The female to male ratio remains stable at 51% female students compared with 49% male students. This has remained unchanged since 2002.

Top 15 subjects by enrolment in 2010

Subj	ect	Total ¹	(2009 position)
1.	English	66 964 ²	(1)
2.	Mathematics	53 614	(2)
3.	Business Studies	16 061	(3)
4.	Biology	16 060	(4)
5.	Personal Development, Health and PE	14 444	(6)
6.	Studies of Religion	14 182	(5)
7.	Ancient History	12 269	(7)
8.	Chemistry	10 516	(8)
9.	Modern History	10 222	(9)
10.	Visual Arts	9692	(10)
11.	Physics	9480	(11)
12.	Legal Studies	8791	(12)
13.	Hospitality	7486	(13)
14.	Economics	6201	(14)
<mark>15</mark> .	Community & Family Studies	5845	(17)

¹ Totals include Life Skills students where applicable.

² The figure for English enrolments is always less than the total number of candidates because some students accelerate while others can take up to five years to complete the HSC.

English

- English is the only mandatory subject in the HSC.
- The number of students taking the most demanding 2-unit course English (Advanced) stands at 27 302 students, representing 41% of all English enrolments.

Mathematics

- More than 53 600 Year 12 students have chosen to take at least one Maths course making Mathematics by far the most popular HSC elective subject. This means 75% of all Year 12 students are currently taking Mathematics.
- The number of students enrolled in Mathematics Extension 1 is 9321, up 4.6% from 2009.
- Mathematics Extension 2 enrolments have increased to 3529, 9.4% higher than 2009.

Science

- There has been strong growth across all Science courses since 2009 with around 45% of all 2010 HSC students studying at least one science course.
- Biology, with 16 060 candidates, remains the fourth-largest HSC subject and is taken by 24% of all HSC candidates. Since 2005, the number of students taking Biology has increased by 20%.
- Chemistry continues to be the eighth-largest subject with 10 516 students and Physics the 11th largest with 9480. Candidature for both courses has increased by about 3% on 2009.
- Senior Science enrolments have risen 26% from 3973 students in 2005 to 4992 students this year while enrolments for Earth and Environmental Science have increased by 29% from 1141 to 1471 in the same period.

History

- More than one quarter (28%) of HSC candidates are enrolled in at least one history course.
- Ancient History has the seventh-largest enrolment of HSC subjects with 12 269 students an increase of 19% on 2005 and Modern History is in 9th position with 10222 students.
- There are 2273 students studying both Ancient and Modern History this year.

Business Studies

• Business Studies is the third-most popular subject with 16 061 students in 2010, representing 23% of all HSC candidates. However Biology is now hot on Business Studies' heels this year with just one student fewer than Business Studies.

Technology courses

- Almost one third (31%) of HSC candidates are enrolled in at least one technology course.
- Textiles and Design enrolments (2283) have risen by 35% since 2005, while student numbers for Engineering Studies (1841) have grown by 30%, Industrial Technology (4128) by 19% and Food Technology (3580) by 16% in the same period.

Studies of Religion

• Studies of Religion is the sixth-most popular subject with 14 182 students in 2010, representing 20% of all HSC candidates increasing from 17% in 2005. The two-unit Studies of Religion II course has grown by 56% since 2005, from 2888 students to 4503.

Vocational Education and Training (VET)

- There are about 19 000 students in Year 12 doing one or more VET Framework courses, with a further 2500 enrolled in other non-framework VET courses. This represents 30% of the candidature who will gain nationally recognised employment qualifications along with their HSC this year.
- A high percentage of VET students have opted to take examinations as part of their assessment, making their course eligible for inclusion in their ATAR ranking. For example, 90% of Entertainment Industry students and 87% of Hospitality and Information Technology students have chosen to sit the written HSC exam.
- Electrotechnology with 287 enrolments increased by 21% after its introduction last year.
- Enrolments in Primary Industries (877) and Metal and Engineering (1229) both increased by about 17%.
- Construction enrolments have increased to 2724, up by 8.4% from 2009 while Tourism and Events increased by 9.4% to 557 in the same period.

Creative Arts

- About 28% of the HSC candidature are enrolled in one or more courses from Creative Arts.
- Visual Arts is the tenth-most popular subject with 9692 students. This represents a 13% increase in students since 2005, when there were 8599 in Visual Arts.
- Enrolments in Music courses have increased by about 17% since 2005 with Music being the 16thmost popular subject in 2010.
- Dance has shown the greatest growth from last year with an increase of almost 5% (from 775 students in 2009 to 810 in 2010) and an increase of 17% since 2005.

Languages

- About 10% of HSC candidates are enrolled in one or more Language courses.
- This year's three most popular languages are French (1570 students), Japanese (1516) and Chinese (1303).
- Some language courses have shown significant increases in student enrolments since 2005. These include Vietnamese Continuers (74%), French Beginners (43%), Spanish Beginners (35%), and Japanese Beginners (22%).

• The 10 most popular language subjects include four European languages (French, Italian, German, and Spanish) and four Asian languages (Japanese, Chinese, Indonesian and Vietnamese), while one is Middle-Eastern (Arabic) and one is classical (Latin).

The top 10 languages by enrolment are:

Subj	ject	Total	(2009 position)	(2008 position)
1	French	1570	(3)	(2)
2	Japanese	1516	(1)	(1)
3	Chinese	1303	(2)	(3)
4	Italian	681	(4)	(4)
5	German	442	(5)	(5)
6	Spanish	384	(6)	(6)
7	Arabic	237	(7)	(7)
8	Indonesian	231	(8)	(9)
9	Vietnamese	184	(10)	(-)
10	Latin	180	(9)	(8)

4 2010 HSC enrolment by course and gender

Aboriginal Studies 2 115 243 358 Agriculture 2 718 723 1441 Ancient History 2 5232 7037 12269 Biology 2 6221 9839 16060 Business Studies 2 8264 7797 16061 Chemistry 2 5757 4759 10516 Community and Family Studies 2 358 5487 5845 Dance 2 42 768 810 Design and Technology 2 2092 1541 3633 Drama 2 1379 3141 4520 Earth and Environmental Science 2 750 721 1471 Economics 2 3886 2315 6201 English (Advanced) 2 11318 15984 27302 English Extension 1 1 1985 3659 5644 English Extension 2 1 723 1510 2233	Course Name	Units	Male	Female	Total
Agriculture27187231441Ancient History25232703712269Biology26221983916060Business Studies28264779716061Chemistry25757475910516Community and Family Studies235854875845Dance242768810Design and Technology2209215413633Drama2137931414520Earth and Environmental Science27507211471Economics2388623156201English (Advanced)2113181598427302English (Standard)2184781648734965English Extension 11198536595644English Extension 2172315102233Food Technology2248122084689History Extension186614092275Industrial Technology237024264128Information Processes and Technology2349612674763Legal Studies2345453378791Wathematics2345453378791	HSC Courses				
Ancient History 2 5232 7037 12269 Biology 2 6221 9839 16060 Business Studies 2 8264 7797 16061 Chemistry 2 5757 4759 10516 Community and Family Studies 2 358 5487 5845 Dance 2 42 768 810 Design and Technology 2 2092 1541 3633 Drama 2 1379 3141 4520 Earth and Environmental Science 2 750 721 1471 Economics 2 3886 2315 6201 English (Advanced) 2 11318 15984 27302 English (Standard) 2 18478 16487 34965 English Extension 1 1 1985 3659 5644 English Extension 2 1 723 1510 2233 Good Technology 2 891 2689 <t< td=""><td>Aboriginal Studies</td><td>2</td><td>115</td><td>243</td><td>358</td></t<>	Aboriginal Studies	2	115	243	358
Biology 2 6221 9839 16060 Business Studies 2 8264 7797 16061 Chemistry 2 5757 4759 10516 Community and Family Studies 2 358 5487 5845 Dance 2 42 768 810 Design and Technology 2 2092 1541 3633 Drama 2 1379 3141 4520 Earth and Environmental Science 2 750 721 1471 Economics 2 3886 2315 6201 Englineering Studies 2 11318 15984 27302 English (Advanced) 2 18478 16487 34965 English (Standard) 2 18478 16487 34965 English Extension 1 1 1985 3659 5644 English Extension 2 1 723 1510 2233 Good Technology 2 891 2689	Agriculture	2	718	723	1441
Business Studies 2 8264 7797 16061 Chemistry 2 5757 4759 10516 Community and Family Studies 2 358 5487 5845 Dance 2 42 768 810 Design and Technology 2 2092 1541 3633 Drama 2 1379 3141 4520 Earth and Environmental Science 2 750 721 1471 Economics 2 3886 2315 6201 Engineering Studies 2 1763 78 1841 English (Advanced) 2 11318 15984 27302 English (Standard) 2 18478 16487 34965 English Extension 1 1 1985 3659 5644 English Extension 2 1 7737 31397 Geography 2 2481 208 4689 History Extension 1 866 1409 2275 <	Ancient History	2	5232	7037	12269
Chemistry 2 5757 4759 10516 Community and Family Studies 2 358 5487 5845 Dance 2 42 768 810 Design and Technology 2 2092 1541 3633 Drama 2 1379 3141 4520 Earth and Environmental Science 2 750 721 1471 Economics 2 3886 2315 6201 Engineering Studies 2 1763 78 1841 English (Advanced) 2 18478 16487 34965 English (Standard) 2 18478 16487 34965 English Extension 1 1 1985 3659 5644 English Extension 2 1 723 1510 2233 Food Technology 2 891 2689 3580 General Mathematics 2 15630 15767 31397 Geography 2 2481 2208	Biology	2	6221	9839	16060
Community and Family Studies235854875845Dance242768810Design and Technology2209215413633Drama2137931414520Earth and Environmental Science27507211471Economics2388623156201Engineering Studies21763781841English (Advanced)2113181598427302English (Standard)2184781648734965English Extension 11198536595644English Extension 2172315102233Food Technology289126893580Geography2248122084689History Extension186614092275Industrial Technology2349612674763Legal Studies2345453378791Wathematics29539797417513	Business Studies	2	8264	7797	16061
Dance 2 42 768 810 Design and Technology 2 2092 1541 3633 Drama 2 1379 3141 4520 Earth and Environmental Science 2 750 721 1471 Economics 2 3886 2315 6201 Engineering Studies 2 1763 78 1841 English (Advanced) 2 11318 15984 27302 English (Standard) 2 18478 16487 34965 English Stension 1 1 1985 3659 5644 English Extension 2 1 723 1510 2233 Food Technology 2 891 2689 3580 General Mathematics 2 15630 15767 31397 Geography 2 2481 2208 4689 History Extension 1 866 1409 2275 Industrial Technology 2 3702 426	Chemistry	2	5757	4759	10516
Design and Technology 2 2092 1541 3633 Drama 2 1379 3141 4520 Earth and Environmental Science 2 750 721 1471 Economics 2 3886 2315 6201 Engineering Studies 2 1763 78 1841 English (Advanced) 2 11318 15984 27302 English (Standard) 2 18478 16487 34965 English Standard) 2 1612 1574 3186 English Extension 1 1 1985 3659 5644 English Extension 2 1 773 1510 2233 Food Technology 2 891 2689 3580 General Mathematics 2 15630 15767 31397 Geography 2 2481 2208 4689 History Extension 1 866 1409 2275 Industrial Technology 2 3496 <	Community and Family Studies	2	358	5487	5845
Drama 2 1379 3141 4520 Earth and Environmental Science 2 750 721 1471 Economics 2 3886 2315 6201 Engineering Studies 2 1763 78 1841 English (Advanced) 2 11318 15984 27302 English (Standard) 2 18478 16487 34965 English (Standard) 2 18478 16487 34965 English as a Second Language 2 1612 1574 3186 English Extension 1 1 1985 3659 5644 English Extension 2 1 723 1510 2233 Food Technology 2 891 2689 3580 General Mathematics 2 15630 15767 31397 Geography 2 2481 2208 4689 History Extension 1 866 1409 2275 Industrial Technology 2 3496 <td>Dance</td> <td>2</td> <td>42</td> <td>768</td> <td>810</td>	Dance	2	42	768	810
Earth and Environmental Science27507211471Economics2388623156201Engineering Studies21763781841English (Advanced)2113181598427302English (Standard)2184781648734965English (Standard)2161215743186English as a Second Language2161215743186English Extension 11198536595644English Extension 2172315102233Food Technology289126893580Geography2248122084689History Extension186614092275Industrial Technology2349612674763Legal Studies2345453378791Athematics29539797417513	Design and Technology	2	2092	1541	3633
Economics2388623156201Engineering Studies21763781841English (Advanced)2113181598427302English (Standard)2184781648734965English (Standard)2161215743186English as a Second Language2161215743186English Extension 11198536595644English Extension 2172315102233Food Technology289126893580Geography2248122084689History Extension186614092275Industrial Technology237024264128Information Processes and Technology2345453378791Legal Studies29539797417513	Drama	2	1379	3141	4520
Engineering Studies21763781841English (Advanced)2113181598427302English (Standard)2184781648734965English (Standard)2161215743186English as a Second Language2161215743186English Extension 11198536595644English Extension 2172315102233Food Technology289126893580Geography2248122084689History Extension186614092275Industrial Technology237024264128Information Processes and Technology2349612674763Legal Studies29539797417513	Earth and Environmental Science	2	750	721	1471
English (Advanced)2113181598427302English (Standard)2184781648734965English (Standard)2161215743186English as a Second Language2161215743186English Extension 11198536595644English Extension 2172315102233Food Technology289126893580General Mathematics2156301576731397Geography2248122084689History Extension186614092275Industrial Technology237024264128Information Processes and Technology2349612674763Legal Studies29539797417513	Economics	2	3886	2315	6201
English (Standard) 2 18478 16487 34965 English as a Second Language 2 1612 1574 3186 English Extension 1 1 1985 3659 5644 English Extension 2 1 723 1510 2233 Food Technology 2 891 2689 3580 General Mathematics 2 15630 15767 31397 Geography 2 2481 2208 4689 History Extension 1 866 1409 2275 Industrial Technology 2 3496 1267 4763 Legal Studies 2 3454 5337 8791	Engineering Studies	2	1763	78	1841
English as a Second Language2161215743186English Extension 11198536595644English Extension 2172315102233Food Technology289126893580General Mathematics2156301576731397Geography2248122084689History Extension186614092275Industrial Technology237024264128Legal Studies2345453378791Mathematics29539797417513	English (Advanced)	2	11318	15984	27302
English Extension 1 1 1985 3659 5644 English Extension 2 1 723 1510 2233 Food Technology 2 891 2689 3580 General Mathematics 2 15630 15767 31397 Geography 2 2481 2208 4689 History Extension 1 866 1409 2275 Industrial Technology 2 3702 426 4128 Information Processes and Technology 2 3454 5337 8791 Legal Studies 2 9539 7974 17513	English (Standard)	2	18478	16487	34965
English Extension 2172315102233Food Technology289126893580General Mathematics2156301576731397Geography2248122084689History Extension186614092275Industrial Technology237024264128Legal Studies2345453378791Mathematics29539797417513	English as a Second Language	2	1612	1574	3186
Food Technology 2 891 2689 3580 General Mathematics 2 15630 15767 31397 Geography 2 2481 2208 4689 History Extension 1 866 1409 2275 Industrial Technology 2 3702 426 4128 Information Processes and Technology 2 3496 1267 4763 Legal Studies 2 9539 7974 17513	English Extension 1	1	1985	3659	5644
General Mathematics 2 15630 15767 31397 Geography 2 2481 2208 4689 History Extension 1 866 1409 2275 Industrial Technology 2 3702 426 4128 Information Processes and Technology 2 3496 1267 4763 Legal Studies 2 9539 7974 17513	English Extension 2	1	723	1510	2233
Geography2248122084689History Extension186614092275Industrial Technology237024264128Information Processes and Technology2349612674763Legal Studies2345453378791Wathematics29539797417513	Food Technology	2	891	2689	3580
History Extension186614092275Industrial Technology237024264128Information Processes and Technology2349612674763Legal Studies2345453378791Wathematics29539797417513	General Mathematics	2	15630	15767	31397
Industrial Technology237024264128Information Processes and Technology2349612674763Legal Studies2345453378791Wathematics29539797417513	Geography	2	2481	2208	4689
Information Processes and Technology 2 3496 1267 4763 Legal Studies 2 3454 5337 8791 Wathematics 2 9539 7974 17513	History Extension	1	866	1409	2275
Legal Studies 2 3454 5337 8791 Mathematics 2 9539 7974 17513	Industrial Technology	2	3702	426	4128
Vathematics 2 9539 7974 17513	Information Processes and Technology	2	3496	1267	4763
	Legal Studies	2	3454	5337	8791
	Mathematics	2	9539	7974	17513
Viathematics Extension 1 2 5496 3825 9321	Mathematics Extension 1	2	5496	3825	9321
Wathematics Extension 2 2 2216 1313 3529	Mathematics Extension 2	2	2216	1313	3529
Modern History 2 4609 5613 10222	Modern History	2	4609	5613	10222
Music 1 2 2856 2224 5080	Music 1	2	2856	2224	5080
Music 2 2 371 379 750	Music 2	2	371	379	750

Course Name	Units	Male	Female	Total
Music Extension	1	221	234	455
Personal Development, Health and Physical Education	2	6384	7275	13659
Philosophy - Distinction Course	2	34	22	56
Physics	2	7356	2124	9480
Senior Science	2	2759	2233	4992
Society and Culture	2	728	3331	4059
Software Design and Development	2	1618	168	1786
Studies of Religion I	1	4550	5129	9679
Studies of Religion II	2	1508	2995	4503
Textiles and Design	2	51	2232	2283
Visual Arts	2	2892	6800	9692
Languages				
Arabic Beginners	2	3	6	9
Arabic Continuers	2	77	150	227
Arabic Extension	1	20	47	67
Armenian Continuers	2	13	16	29
Chinese Background Speakers	2	556	585	1141
Chinese Beginners	2	16	26	42
Chinese Continuers	2	50	70	120
Chinese Extension	1	14	23	37
Classical Greek Continuers	2	9	3	12
Classical Greek Extension	1	9	3	12
Classical Hebrew Continuers	2	15	23	38
Classical Hebrew Extension	1	7	15	22
Croatian Continuers	2	9	6	15
Dutch Continuers	2	2	2	4
Filipino Continuers	2	5	6	11
French Beginners	2	92	578	670
French Continuers	2	274	615	889
French Extension	1	63	160	223
German Beginners	2	24	76	100
German Continuers	2	134	206	340
German Extension	1	38	56	94

Course Name	Units	Male	Female	Total
Languages				
Hindi Continuers	2	1	16	17
Hungarian Continuers	2	0	4	4
Indonesian Background Speakers	2	60	49	109
Indonesian Beginners	2	15	38	53
Indonesian Continuers	2	24	45	69
Indonesian Extension	1	10	12	22
Italian Beginners	2	93	262	355
Italian Continuers	2	94	230	324
Italian Extension	1	18	43	61
Japanese Background Speakers	2	14	27	41
Japanese Beginners	2	226	455	681
Japanese Continuers	2	263	519	782
Japanese Extension	1	93	193	286
Khmer Continuers	2	8	15	23
Korean Background Speakers	2	41	51	92
Korean Continuers	2	2	7	9
Latin Continuers	2	110	70	180
Latin Extension	1	59	38	97
Macedonian Continuers	2	7	24	31
Modern Greek Beginners	2	18	30	48
Modern Greek Continuers	2	30	67	97
Modern Greek Extension	1	10	25	35
Modern Hebrew Continuers	2	14	31	45
Persian Background Speakers	2	24	19	43
Polish Continuers	2	12	20	32
Portuguese Continuers	2	10	10	20
Russian Background Speakers	2	8	10	18
Serbian Continuers	2	8	13	21
Spanish Beginners	2	47	169	216
Spanish Continuers	2	65	103	168
Spanish Extension	1	14	32	46
Swedish Continuers	2	1	6	7

Course Name	Units	Male	Female	Total
Languages				
Tamil Continuers	2	8	17	25
Turkish Continuers	2	11	20	31
Ukrainian Continuers	2	2	2	4
Vietnamese Continuers	2	86	98	184
Vocational Education and Training				
Accounting	2	273	259	532
Automotive		650	60	710
Automotive Specialisation Study		68	8	76
Automotive Examination		316	22	338
Business Services		570	1979	2549
Business Services Specialisation Stu	ıdy	1	13	14
Business Services Examination	2	377	1566	1943
Construction		2689	35	2724
Construction Specialisation Study		89	2	91
Construction Examination	2	2155	26	2181
Electrotechnology		280	7	287
Electrotechnology Specialisation/Ext	ension	37	0	37
Electrotechnology Examination	2	162	5	167
Entertainment Industry		510	526	1036
Entertainment Industry Examination	2	449	488	937
Hospitality		2423	5055	7478
Hospitality Specialisation Study		130	195	325
Hospitality Examination	2	2032	4448	6480
Information Technology		1699	527	2226
Information Technology Specialisatio	on Study	80	9	89
Information Technology Examination	2	1485	441	1926
Metal and Engineering		1206	23	1229
Metal and Engineering Specialisation	n Study	52	1	53
Metal and Engineering Examination	2	964	20	984
Primary Industries		551	326	877
Primary Industries Specialisation Stu	ıdy	9	9	18
Primary Industries Examination	2	423	282	705

Course Name	Units	Male	Female	Total
Vocational Education and Training				
Retail Services		605	1394	1999
Retail Services Specialisation Study		2	5	7
Retail Services Examination	2	433	1068	1501
Tourism and Events		51	506	557
Tourism and Events Extension		1	24	25
Tourism and Events Examination	2	33	355	388
Life Skills				
Citizenship and Society Life Skills	2	392	300	692
Creative Arts Life Skills	2	370	309	679
English Life Skills	2	864	619	1483
Mathematics Life Skills	2	636	470	1106
Personal Development, Health & PE Life Skills	2	477	308	785
Science Life Skills	2	266	165	431
Technology & Applied Studies Life Skills	2	496	323	819
Work and the Community Life Skills	2	489	373	862

Note: There are multiple courses available within each VET industry framework, allowing for flexible delivery throughout Stage 6. The courses have been combined to show entries in the base course, entries in any extension or specialisation courses, and entries in the optional examination. Due to the consolidation, no course number or unit value can be shown for these courses.

5 2010 HSC and SC enrolment by region

The following data are based on the Board of Studies regions (see the maps in Section 9 of this guide). Students doing the HSC outside NSW and those studying by self-tuition are included in 'Other categories'.

2010 HSC candidates

Location	Female	Male	Total	Percentage
Metropolitan				
Metropolitan East	5480	5463	10943	15.3%
Metropolitan North	5426	5612	11038	15.5%
Metropolitan North West	5567	5254	10821	15.2%
Metropolitan South West	4730	4357	9087	12.7%
Total	21203	20686	41889	58.7%

Location	Female	Male	Total	Percentage
Country				
Hunter	4055	3735	7790	10.9%
North Coast	2871	2422	5293	7.4%
North West	1232	944	2176	3.1%
Riverina	1825	1517	3342	4.7%
South Coast	3614	3453	7067	9.9%
Western	1649	1549	3198	4.5%
Total	15246	13620	28866	40.5%

Other categories	202	353	555	0.8%
Total of all categories	36651	34659	71310	100.0%

See page 23 for maps defining these geographical locations.

Candidates by institution type

School students	69722	97.8%	
TAFE students	1557	2.2%	
Self-tuition students	31	<0.1%	
Total	71310		

Some smaller regional breakdowns may be available on request.


2010 School Certificate

Location	Female	Male	Total	Percentage
Metropolitan				
Metropolitan East	5213	5654	10867	12.1%
Metropolitan North	5924	5885	11809	13.1%
Metropolitan North West	6820	7288	14108	15.7%
Metropolitan South West	5750	6052	11802	13.1%
Total	23707	24879	48586	54.0%

Location	Female	Male	Total	Percentage
Country				
Hunter	5452	5843	11295	12.6%
North Coast	3889	3971	7860	8.7%
North West	1517	1558	3075	3.4%
Riverina	2312	2543	4855	5.4%
South Coast	4627	4724	9351	10.4%
Western	2270	2330	4600	5.1%
Total	20067	20969	41036	45.6%

Other categories	148	123	281	0.3%
Total of all categories	43922	45981	89903	100.0%

6 HSC support services for students



Students Online

Students Online is developed and delivered by the Board of Studies specifically for Year 12 HSC students. Students Online presents a range of resources, information and advice to assist students throughout their HSC study.

Using their student number and HSC PIN issued by the Board, students can log in to the *My Details* section of Students Online and view and update their personal HSC details. At specific points in the year this includes their enrolment details, personal HSC exam timetable, assessment ranks, and finally HSC results.

Students Online also features:

- study tips and materials, including past exam papers and quizzes
- · advice on what to expect in HSC exams
- a range of Frequently Asked Questions about the HSC
- calendar of HSC events
- latest HSC news from the Board of Studies.

Students can submit their email address in the *My Details* section to receive email updates about the HSC throughout the year.

For more information visit studentsonline.bos.edu.au.

The HSC Advice Line

The number for the HSC Line is 13 11 12.

The HSC Advice Line is a telephone service for students preparing for the HSC examinations. It provides course assistance and support from experienced teachers in 20 of the most popular HSC courses.

The Advice Line will be open from Monday, 11 October to Thursday, 4 November 2010.

The service is open:

Monday to Thursday	4 pm to 10 pm
Saturday	10 am to 6 pm
Sunday	10 am to 10 pm

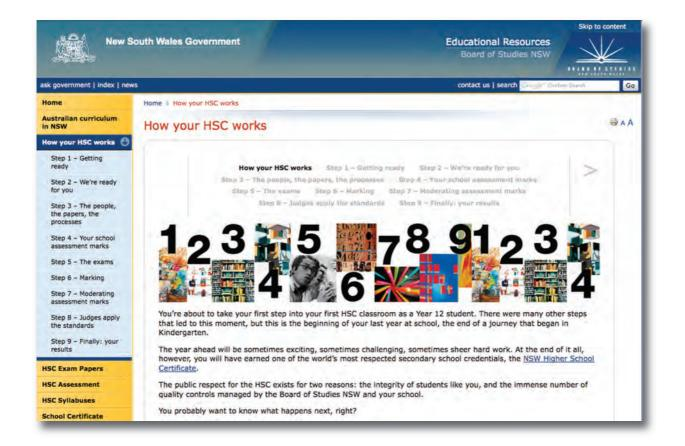
To speak to an adviser, students can call **13 11 12**. An operator will confirm the student's student number and the nature of their question and arrange for an adviser to speak with them. All advisers are experienced teachers of HSC courses.

The cost is only 25 cents from anywhere in NSW, no matter how long the call lasts. Calls to the Advice Line cannot be made from mobile phones

Course	Dates
Ancient History	19–21 October
Biology	2–4 November
Business Studies	11–13 October
Chemistry	31 Oct–2 Nov
Economics	30 Oct–1 Nov
English (ESL)	13–17 October
English Standard	11–17 October
English Advanced	11–17 October
English Extension 1	26–27 October

7 How your HSC works

What is moderation? How do you check your assessment ranking? Who sets the exams? These and many other questions are answered in the step-by-step explanation *How Your HSC Works* on the Board's website.



How Your HSC Works is a nine-step walk-through of the HSC process, from how students and the Board get ready to start the HSC through to the delivery of HSC results. It covers the following:

- · how students get ready to start the HSC
- the people, the papers and the processes behind the HSC operation
- · completing school assessments and assessment ranks
- completing the written and practical exams
- the marking process
- · moderation of assessment marks works
- judging and applying the standards
- how the HSC results are calculated and delivered.

The information is designed to allow visitors to delve to whichever level they require, whether it is a simple overview or the nuts and bolts of a process.

Visit boardofstudies.nsw.edu.au/yourhsc to review How Your HSC Works.

8 Release of HSC results to students

The HSC results are available to students via the internet, SMS text message and automated telephone services from 6 am on Wednesday 15 December 2010. Students will use their 8-digit student number and HSC PIN issued by the Board of Studies to access their results.

Students will receive HSC results summaries in the mail on Friday 17 December and their full credentials by mail on Tuesday 11 January 2011.

The pre-Christmas release of HSC results gives students more time to take advantage of career information and other support services before making decisions about university, TAFE and employment offers or other plans.

The internet results service

- Students can access their HSC results on three Board of Studies websites from 6 am on Wednesday 15 December by submitting their student number and HSC PIN at: www.boardofstudies.nsw.edu.au or www.hscresults.nsw.edu.au or
 www.hsc-results.nsw.edu.au
- There is no cost to students who use one of these websites other than the charges applied by their internet service provider and/or the cost of the dial-up call.

The SMS text message service

- Students who want to automatically receive their HSC results by SMS can register for the SMS service by texting their student number and HSC PIN to 0427 659 900 from 1 November 2010.
- A return text message to the student confirms that they have registered for the service and the results will be sent to their mobile phone at approximately 6 am on 15 December.
- Students who do not register can still get their results by SMS by messaging their student number and HSC PIN to the service **after** 6 am on 15 December.
- Students should check that their phone has credit and that there is room for messages in their phone's inbox.
- The SMS service will be charged at the standard price of a text message.

The telephone results service

- Students can access their HSC results from 6 am on Wednesday 15 December by using the automated telephone service.
- Students can call **1300 669 248** and follow the voice prompts. They will be asked to enter their student number and HSC PIN.
- Calls will be charged at standard local call rates. Mobile and payphone calls cost extra.

9 HSC examination inquiry centre

The phone number for the HSC examination inquiry centre is 13 11 12.

The centre will operate from 8 am on Wednesday 15 December until noon on Friday 31 December 2010. Students can talk to experienced Board of Studies officers about their Higher School Certificate results.

Inquiries relating to the ATAR, university admissions, post-secondary education and work should be directed to the Universities Admissions Centre or the annual Careers Advisory Service for School Leavers.

10 Careers Advisory Service

Each year, following the release of the Higher School Certificate results, the NSW Department of Education and Training offers a free Careers Advisory Service which provides students and their families or caregivers with up-to-date and relevant information about the range of available career and study options.

The Careers Advisory Service will be open from Thursday 16 December 2010 to Friday 7 January 2011, from 9 am to 5 pm. Students can contact the service by calling **1300 300 687**, or by emailing careers@det.nsw.edu.au.

More information is also available at www.cas.det.nsw.edu.au.

11 HSC showcases

Some HSC students of 2010 will be chosen to participate in a range of exhibitions and performances of outstanding works.

ARTEXPRESS

ARTEXPRESS is an annual exhibition of artworks created by students for the Higher School Certificate examination in Visual Arts. The works demonstrate exceptional quality across a broad range of subject matter, approaches, styles and media including painting, photography, drawing, graphics, sculpture, wearables, ceramics, design, film and video, computer-generated works and collection of works. ARTEXPRESS opens in Sydney in February 2011.

Callback

Callback is the showcase of exemplary performances and compositions by HSC Dance students. Callback is a great opportunity for students who are currently studying HSC Dance and for students contemplating undertaking this course of study to see outstanding performances. Callback opens in Sydney in early February. Check the Board's website for details.

ENCORE

ENCORE is an annual concert of outstanding music performances and compositions from HSC Music students. Held at the Sydney Opera House on 7 February 2011, students will present original

compositions and performances in a range of styles and genres that include vocal music, chamber music, orchestral music, jazz, popular music and music for theatre.

DesignTECH

DesignTECH is an exhibition of outstanding Major Design Projects by HSC Design and Technology students. Opening at the Powerhouse Museum in Sydney on 19 February 2011, the exhibition will include the students' portfolios which provide valuable insights into the design and production process. Projects are selected for DesignTECH on the basis of innovative design, quality production techniques and technological applications.

OnSTAGE

Exemplary Drama students from the 2010 HSC will have an opportunity to present individual and group performances at OnSTAGE, to be held at the Seymour Theatre in Sydney between 5 and 11 February 2011. Scripts, video dramas and design projects are also exhibited.

Texstyle

Texstyle is an exhibition of outstanding HSC Textiles and Design major projects, exhibited in Sydney and regional areas. Students choose to work in one of five focus areas – apparel, costume, textile art, furnishings or non-apparel. Texstyle 2010 will be open at Federation House, Sydney, between 29 November and 5 December 2010.

Young Writers Showcase

The *Young Writers Showcase* is an anthology of major works presented by English Extension 2 students for the 2010 HSC. The book offers a selection of short stories, poetry and critical responses. The next book will be published in 2011.

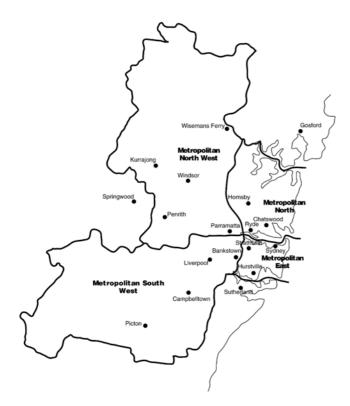
See the Board's website for showcase details as they are released.

12 Maps of Board of Studies regions

New South Wales



Sydney metropolitan



13 Media inquiries

Please direct all your HSC media inquiries to:

Rebecca Lloyd

Head, Corporate Communications Office of the Board of Studies

 Tel:
 (02) 9367 8250

 Mobile:
 0418 418 053

 Fax:
 (02) 9367 8035

 Email:
 rebecca.lloyd@bos.nsw.edu.au

Guidelines for contacting students and schools

It's important that students are free to concentrate solely on their exams. Media outlets should not attend schools before or during exams.

- Mock-up shots after the exam can be arranged to provide images of students concentrating on their exam papers. Call the Board of Studies to make arrangements.
- Journalists seeking access to a government school or telephone interviews with teachers should contact a Department of Education and Training media liaison officer on (02) 9561 8501, preferably 24 hours in advance.
- Journalists seeking access to a non-government school should contact the school principal directly.
- Be aware that in some cases parental permission must be obtained for students to be photographed or filmed or otherwise identified or interviewed. Check this with the principal.
- Always notify the school principal on your arrival at the school.

Please call the above media inquiries number at any time with questions or special requests.

Additional media information and copies of this Media Guide can be found on the Board of Studies website www.boardofstudies.nsw.edu.au

14 Don't miss out

The Board of Studies website is one of the largest and busiest education sites in the world. For anyone in the education community – teachers, principals, parents, students and others – this site is essential reading.

So how do you keep track of what's new and what's important to you?

1 You can subscribe to our email notification service at http://news.boardofstudies.nsw.edu.au/.

Each Monday during school term email subscribers receive the Board Bulletin, a simple digest edition of any news items and official notices published on the Board's website in the past week. The Board Bulletin is particularly important for NSW school teachers.

- 2 You can subscribe to an RSS feed in your favourite News Reader (see the RSS icons at http://news.boardofstudies.nsw.edu.au/).
- 3 Want to see BOS news as it happens? Want the choice of updates to your web-enabled mobile phone? If you like your news in quick, short bites, get your updates on Twitter by following NewsAtBOS.